FLASH VESSELS RV

DESCRIPTION

The flash vessel is the main component in any flash recovery system. It can be used in all steam plants where high pressure condensate is reduced to a lower pressure, so that flash steam is formed by re-evaporation. This steam can be used in low pressure process or heating equipments.

Connections are flanged or screwed on request.

MAIN FEATURES

Several possibilities of installation and special sizes and types (available on request).

OPTIONS: Complete stainless steel construction. Installation supports on body (without supporting feet). USE: High pressure condensate. Boiler blowdown heat recovery systems.

AVAILABLE RV...A/S; RV...L/S - carbon steel body. MODELS: RV...A/SS; RV...L/SS - st. steel body. (A-angle ; L-inline connections)

- SIZES:
- CONNECTIONS: Flanged EN 1092-1 PN 16 Special flanges upon request.

CEMARKING **GROUP 2 GASES CATEGORIES**

SIZE

RV06

RV08

RV12

RV16

RV18

VALSTEAM JDCA

RATING

PN16

INSTALLATION: Vertical installation. or vertical condensate outlet. See AD (Assembling drawing)

CAT.

2

2

3

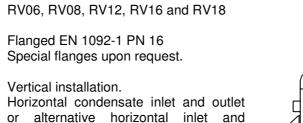
3

3

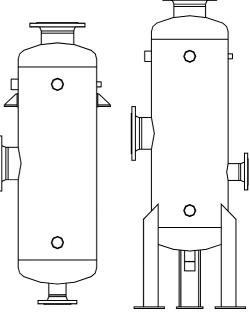
CE Marking: This product have been designed for use on water steam, air and
other gases which are in Group 2 of the PED European Pressure Equipment
Directive 97/23/EC and it comply with those requirements. The product carries the
CE mark when falling in category 1 and above.

SIZING: It is necessary to know the pressure on the steam traps or boiler pressure in the case of blowdown heat recovery, the flash steam pressure (desired or existing) and the condensate or blowdown flow rate.

Auxiliary equipment is recommended such as steam trap, safety valve, pressure gauge, pressure reducing valve, etc.









RV...L









LIMITING CONDITIONS **													
		R	N		RV/SS								
Rating	Press. bar	Temp. ≌C	Rating	Press. bar	Temp. ≌C	Rating	Press. bar	Temp. ºC	Rating	Press. bar	Temp. ºC		
	Dai	-0		Dai	-0		Dai	-0		Dai	-0		
PN16	16	50	ANSI Cl.150 lbs	16	50	PN16	16	50	ANSI CL.150lbs	16	50		
	14	100		14	100		16	100		16	100		
	13 *	195		13 *	195		13*	195		13 *	195		
	12	250		-	-		12	250		-	-		

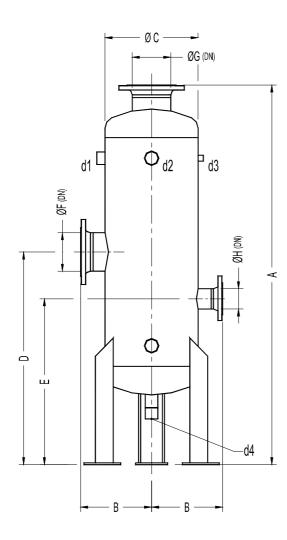
*PMO-Max.operating pressure for saturated steam. Minimum operating temp.: -10ºC. Design code: AD-Merkblatt

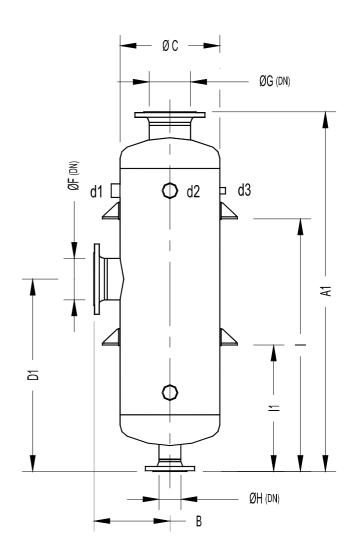
** Rating according to EN1092:2007.

APPROXIMATE DIMENSIONS (mm)																		
FLANGED EN 1092-1 - ANSI																		
MODEL	Α	A1	в	с	D	D1	Е	F	G	н	1	11	d1	d2	d2	d3	d4	WGT
MODEL		~'	5	Ŭ	5	51	-	•	ŭ	.,		.,			40	47	Kg	
RV 06	1400	1200	185	170	800	600	635	50	50	50	853	-	3/4"	2"	1/2"	1"	80	
RV 08	1500	1300	210	220	810	610	645	80	80	50	908	-	1"	2"	1/2"	1"	125	
RV 12	1540	1340	265	325	830	630	660	100	100	50	908	-	11/2"	2"	1/2"	1"	195	
RV 16	1660	1460	310	410	930	730	725	150	150	80	990	-	11/2"	2"	1/2"	11/2"	290	
RV 18	1610	1410	330	460	965	765	755	150	150	80	-	485	2"	2"	1/2"	11/2"	385	

Consult factory for certified dimensions. Dimensions subject to change without notice.

Other sizes can be supplied on request.





VALSTEAM ADCA

We reserve the right to change the design and material of this product without notice.